

Review, Promotion & Tenure Case Western Reserve University Unit Administrator Training

Agenda

- What is Interfolio?
- Interfolio Key Concepts
- Candidate Experience
 - Review Interfolio Dossier
- Administrator Role
 - Administrative Settings: Forms, Users & Groups, Committees
 - Create a Case
 - Adding Committees to a Case
 - Manage a Case
 - Review Case Materials
 - Upload Files
 - Request External Evaluations
 - Committee Communications
 - Move Case Forward or Backward
- How to Find Support



What is Interfolio Review, Promotion & Tenure?

Interfolio Review, Promotion & Tenure is an online system for carrying out formal faculty reviews in a shared governance context (including tenure, promotion, annual review, sabbatical/leave, merit review, and any other sequential review), built to help academic institutions ensure that these processes are transparent, equitable, efficient, and well documented.



1. What is changing?

The approach to collecting P&T materials.

2. What is not changing?

The content of P&T materials and the approval workflow.

3. Why are we changing? Why did we choose Interfolio?

Paper/email trails are not the best way to manage the P&T process. Given the complexity involved in building this type of functionality in the FIS, the decision was made to move forward with a vendor solution. Interfolio offers a very organized, user-friendly, and confidential electronic approach to collecting P&T materials.

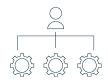


Key Concepts

Review, Promotion & Tenure	An Interfolio module used to facilitate the review process anytime a candidate submits materials that one or a series of committees needs to review or approve.
Units	A digital representation of Institutional hierarchy. Within the hierarchy, the different tiers will determine scope. Administrators can be assigned to any given unit. E.g. Institution -> School -> Department
Templates	Building blocks of the Review, Promotion & Tenure module that allow Administrators to create standardized, repeatable processes for all review types at their institution, colleges, schools, and departments. Templates can be created centrally or copied down to specific units for customization.
Cases	Lifecycle of a candidate as they progress through a standardized review cycle. Committees have the ability to add a case analysis or evaluation to the case as it progresses through the workflow leading up to the final decision.
Packet	The collection of materials by which a candidate is being reviewed (documents and other files). The packet is divided into sections which can be worked on and submitted independently of one another. All materials submitted in the packet will be copied to the candidates Dossier for record keeping.
Committees	Groups of users that can review the candidates case at a given step of the review process. Committees can be: Standing (managed from the central committee tab), Ad Hoc (case specific) or individual assignment (committee of one).
Dossier	Tool for all faculty to store and manage job, fellowship, and promotion documents in one place. The Dossier will act as the central archiving tool for candidate materials. All information submitted for a review will be copied into the faculty Dossier for archiving or reusability purposes.



Review, Promotion & Tenure: User Roles



Administrators can access documents, reports, e-mail candidates and committees, and move a case forward or backward. Administrators can create and edit templates, forms, and cases for the units to which they have access.

Case Managers are assigned to a specific unit. They can review candidates, move cases forward or backward, edit the case-specific requirements and workflow steps as well as e-mail both candidates and committees from within the system.

Template Administrators can create and edit templates for the units to which they have access. They can also create and edit standing committees within their unit.

Committee Managers are assigned to a specific committee or step. They can review a candidate, move a case forward or backward, and communicate with both candidate and committee members from within the system.


Committee Members have the most basic permissions within the system. They can view a candidate's packet, download documents (if allowed), and leave comments (also if allowed) on the particular case they have access to.



Logging into the Product

interfolio

interfolio Products - Challenges S	ervices∨ About Us∨ Resources	News & Events Get a Der Log In Q S rch
	Sign In	
	Sign in with email	Or sign in with:
Smart Pec	Email *	Partner Institution
	Enter Email	
Smart Tec	Password *	G Google
	Enter Password	
We are on a mission to enable your institu		
success with faculty-first technology—nov	Sign In	and the second second
are here as a partner as you transition you	Forgot your password?	A CONTRACT OF A
and promotion, appointment managemer	rorgor your password:	



Logging into the Product

讠 interfolio

Sign in through your institution

If your institution has partnered with Interfolio to provide Single Sign-On, search for your institution name in the box below.	
Case Case Western Reserve University	
Case Western Reserve University-College of Arts and Sciences	
Sign in with an Interfolio account >	

Don't have an account? Sign up now.

Use Interfolio's suite of services to simplify your academic life.





Demonstration



Confidential and Proprietary, Not for Distribution and Subject to NDA

Questions



Confidential and Proprietary, Not for Distribution and Subject to NDA

Interfolio Pro Tips/Universal Practices

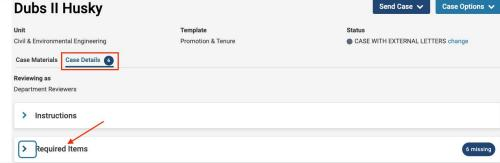
- Preferred Browsers: Google Chrome and Mozilla Firefox
- Ensure you are always using an up-to-date browser
- Do not select the browser back button!

University of Washington College of Engineering > Cases > Case Summary	Dubs II Husky >	-			
Case Information					
Туре	Name				
Promotion		University of Washington College of Engineering > Cases > Dubs II Husky		Send Ca	ase 🗸 Case Options 🗸
		11-14	Tomolata	Chedura	

• Required documents to upload are located on the Case Details tab of a Case and indicated by a number.

erfolio

Upload your document(s) within <u>this</u> section/tab.



Interfolio Resources

Product Help Center

Quick help articles to guide you through specific tasks and functionality while using the product **product-help.interfolio.com**

Scholar Services Call, email, or chat with our Scholar Services team Phone: (877) 997-8807 Email: help@interfolio.com

