First Destination Survey 2022

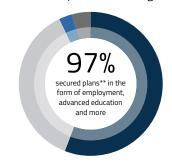
Class of 2022

1,266 Graduates | 89% Knowledge Rate*

Primary Plans

More graduates entered the workforce than ever previously reported on the FDS:

- Full-time employment: **56%**
- Graduate or professional school: **37%**
- Available for employment: **3%**
- Other (e.g., volunteer, entrepreneurship, military): **4%**



while making post-graduate decisions, **88% of all **2022 graduates** engaged with programs and services from Post-Graduate Planning and Experiential Education

Industries

The industries with the most number of graduates were:

Engineering	24%
Information Tech	16%
Research/Science	13%
Nursing	11%
Health/Public Health	8%
Consulting	6%
Financial Services	5%
Business/Admin	4%
Education/Teaching	3%
Law/Politics/Govt	2%
Nonprofit	2%

Employment Details

2022 graduates entering the workforce reported higher starting salaries:

\$65,000-\$69,999

median starting salary range

11% of reported positions had salaries > \$100,000

92% of positions required a Bachelor's degree

78% of positions required a degree and were major-related

Employers and Locations

from faculty, social media and other sources.

Graduates secured positions at top firms in sought-after job markets. Destinations with 10 or more graduates include:

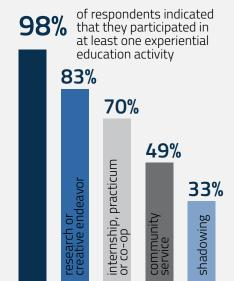


Employers seek CWRU talent, often hiring our students in multiples (4 or more):

Amazon | Boeing | Case Western Reserve University | Cleveland Clinic | Deloitte | Epic | EY | General Electric General Motors | Google | Johns Hopkins Hospital | JPMorgan Chase | KeyBank | Lubrizol | MedStar Health | Microsoft National Institutes of Health | P&G | Publicis Sapient | Rockwell Automation | Sherwin-Williams | University Hospitals

Experiential Education

Hands-on learning prepares CWRU graduates for what's next.

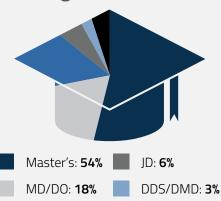


Graduate Schools

Top schools with 4 or more graduates

Boston University Carnegie Mellon University Case Western Reserve University Columbia University Cornell University **Duke University** Johns Hopkins University Massachusetts Institute of Technology New York University Northwestern University The Ohio State University State University of New York - System University of California - System University of Illinois - System University of Michigan University of North Carolina-System University of Pennsylvania University of Pittsburgh Vanderbilt University Washington University in St. Louis Yale University

Degrees Pursued



PhD: 14%

*Knowledge rate includes the survey response rate plus additional information gathered



Other: 5%