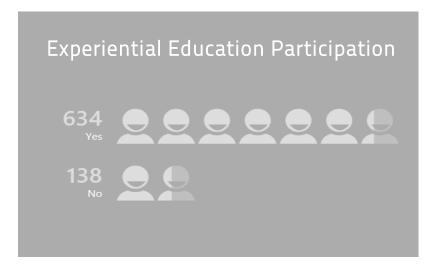
Experiential Education Survey 2017-18

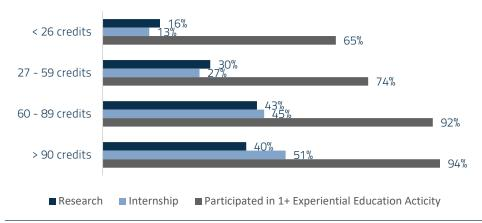
Administered to sophomores, juniors and seniors in Fall 2018, asking about the 2017-18 academic year



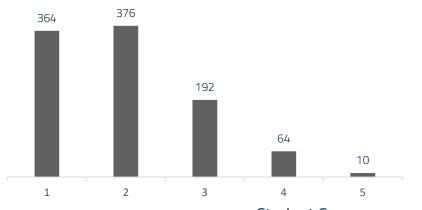




Experiential Education Participation – Class Standing by Credits Earned



Experiential Education Participation – Number of Different Types of Experiences



Student Success

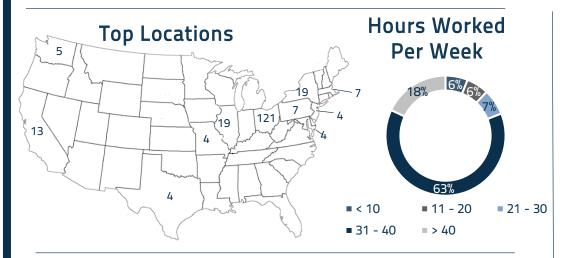


Experiential Education Survey | 2017-18



Internships

254 students participated in 274 internships



Compensation

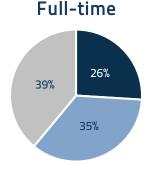
Paid

Unpaid

11/20/1/2000 11/20/1/2000

Hourly Pay Rate

Offers Received



- Offer received
- No offer, offer expected
- No offer, none expected

Another Internship or Part-time



- Offer received
- No offer, offer expected
- No offer, none expected

Student Success

Top Fields



Engineering: 27%



Engineering -Software/Web: 15%



Research: 15%



Data & Analytics: 6%



Accounting: 4%



Healthdare: 3%



Top Employers

Amazon

Baxter Case Western Reserve

University

Cleveland Clinic

Cleveland Museum of Art

Cleveland Museum of

Natural History

Deloitte

Eaton

Empowering Youth,

Exploring Justice

General Electric

Goodyear Tire & Rubber

Company

IBM

KeyBank

Louis Stokes Cleveland VA

Medical Center

Medical Mutual Microsoft

MIM Software

NASA

Northrop Grumman **Philips**

Procter & Gamble

Progressive Insurance

Rockwell Automation

Rutgers, The State University

of New Jersey

Thermo Fisher Scientific

U.S. Department of Justice

University Hospitals

Wade Trim

Yelp

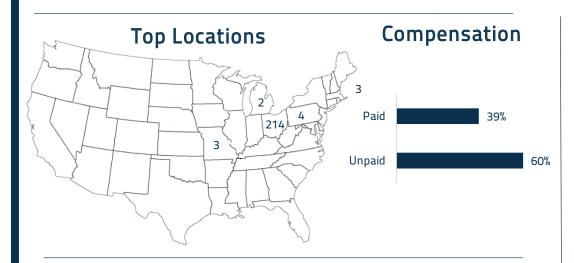
Post-Graduate Planning and Experiential Education | 229 Sears | careers@case.edu | 216.368.4446

Experiential Education Survey | 2017-18



Research

242 students participated in 257 research activities



Stipends

Range: \$1,000 - \$6,325 • 8 - 52 weeks

Mean: \$3,409 • 11 weeks

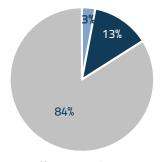
Median: \$3,500 • 10 weeks

Hourly Pay Rate



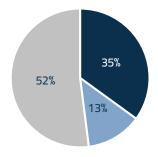
Offers Received

Full-time



- Offer received
- No offer, offer expected
- No offer, none expected

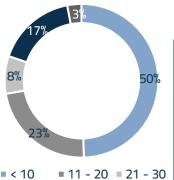
Another Research or Part-time



- Offer received
- No offer, offer expected
- No offer, none expected

Student Success

Hours Worked Per Week



- < 10 11 20 21 30 ■ 31 - 40 ■ > 40
- Research Sites

Akron Children's Hospital Billion Bottle Project Case Western Reserve University Cleveland Clinic Cleveland FES Center Cleveland Hearing & Speech Center Holden Arboretum Lehigh Valley Health Network Louis Stokes Cleveland VA Medical Center Michigan State University MIT Haystack Observatory National Museum of **Natural History** Oregon Health and Science University **Population Services** International Rochester Institute of Technology Rutgers, The State University of New Jersey Saint Louis University University Hospitals University of Colorado University of Maryland University of Michigan University of Pittsburgh University of Wisconsin -Madison Vanderbilt University

Washington University in St.

Louis