
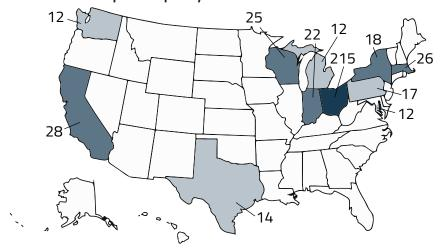
Class of 2018

1143 Graduates 79% Knowledge Rate*



Full-time employment: 54% Available for Employment: 6% Graduate or Professional school: 36% Other: 4%

Top Employment Locations



Top Graduate Schools

Case Western Reserve University Columbia University **Cornell University Duke University** Harvard University

New York University Northwestern University Ohio State University University of Michigan University of Southern California

Experiential Learning



83% Research or creative endeavor



48% Community service



60% Internship



31% Study abroad

Degrees Pursued



53% Master's 15% MD/DO 4% DDS/DMD 15% PhD 8% JD 5% Other

Top Employment **Fields**

Engineering 37%

Nursing 11%

Research 10%

Financial Services 6%

Consulting 6%

Information Technology 5%

Business/Administration 4%

Education/Teaching 4%

Top Employers

Accenture Amazon Case Western **Reserve University** Cleveland Clinic **Deloitte Consulting Epic** General Electric JPMorgan Chase Lockheed Martin **National Institutes** of Health Teach For America University Hospitals

Degree/Position Relationship

95% Bachelor's degree required

> Degree required, major related

Median Starting Salary Range

\$55,000-\$59,999

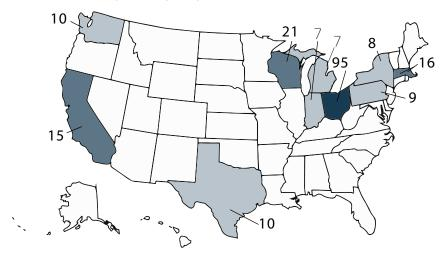
Case School of Engineering

493 Graduates 82% Knowledge Rate*



Full-time employment: 63% Available for Employment: 5% Graduate or Professional school: 30% Other: 2%

Top Employment Locations



Top Graduate Schools

Case Western Reserve University Columbia University Cornell University Massachusetts Institute of Technology

Northwestern University Rice University University of Michigan University of Southern California

Experiential Learning



83% Research or creative endeavor



38% Community service



Internship



31% Co-op

Degrees Pursued



61% Master's 2% DDS/DMD 20% PhD 5% JD

5% Other

Top Employment Fields

Engineering 69% Information Technology 9% Consulting 7% Research 6%

Top Employers

Amazon Avery Dennison Deloitte Consulting Epic General Electric Google Invacare Lincoln Electric Lockheed Martin Precision Castparts Corporation Raytheon Rockwell Automation Swagelok Company

> Degree/Position Relationship

97% Bachelor's degree required

Degree required, 80%

Median Starting Salary Range \$65,000-\$69,999



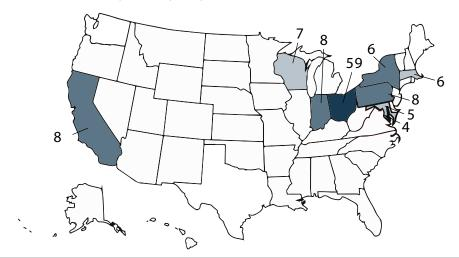
College of Arts and Sciences

471 Graduates 76% Knowledge Rate*



Full-time employment: 40% Available for Employment: 6% Graduate or Professional school: 47% Other: 7%

Top Employment Locations



Top Graduate Schools

Case Western Reserve University Columbia University Harvard University New York University Ohio State University

University of Michigan University of Colorado Boulder University of Wisconsin at Madison Washington University in St. Louis

Experiential Learning



94% Research or creative endeavor



58% Community service



Internship



abroad

Degrees Pursued



36% Master's 15% PhD

22% MD/DO 12% JD 5% DDS/DMD 10% Other

Top Employment Fields

Research 25%

Education/Teaching 13%

Engineering 11%

Healthcare/Public Health 11%

Financial Services 8%

Top Employers

Accenture Amazon Case Western Reserve University Cleveland Clinic Epic Fulbright National Institutes of Health PNC Teach For America ScribeAmerica

Degree/Position Relationship

 $85\%^{\text{Bachelor's degree}}_{\text{required}}$

Degree required, major related

Median Starting Salary Range \$40,000-\$44,999



Frances Payne Bolton School of Nursing

74 Graduates 85% Knowledge Rate*



Full-time employment: 86% Available for Employment: 10% Graduate or Professional school 3% Other: 2%

Degree/Position Relationship

100% Bachelor's degree required

Degree required, major related 100%

Experiential Learning



14% Study abroad



64% Research or creative endeavor



100% Nurse Practicum/Clinicals



70% Community service



30% Internship

Median Starting Salary Range \$50,000-\$54,999

Top Employment Fields

Nursing 98% Healthcare/ 2% Public Health

Top Employment Locations



Top Employers

Children's Hospital
Los Angeles
Children's National
Health System
Cleveland Clinic
Lurie Children's
Hospital
Mayo Clinic
Nationwide
Children's Hospital
Northwestern
Medicine
University Hospitals



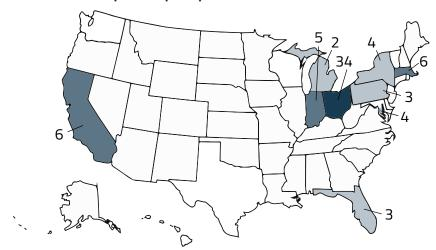
Weatherhead School of Management 80% Knowledge Rate*

171 Graduates



Full-time employment: 58% Available for Employment: 4% Graduate or Professional school: 36% Other: 2%

Top Employment Locations



Top Graduate Schools

Case Western Reserve University Columbia University **Duke University Howard University** Johns Hopkins University

Loyola University Chicago **New York University** Ohio State University Washington University in St. Louis Yale University

Experiential Learning



80% Internship



63% Research or creative endeavor



41% Community service



38% Study abroad

Degrees Pursued



80% Master's 8% JD 2% MBA

2% Other

8% MD/DO

Top Employment Fields

Financial Services 29%

Accounting 16%

Business/Administration 13%

Marketing/Sales 13%

Consulting 12%

Top Employers

Accenture Deloitte **Eaton Corporation**

Federal Reserve **Board of Governors** Goldman Sachs JPMorgan Chase PNC **PwC**

Degree/Position Relationship

100% Bachelor's degree required

Degree required, 82° major related

Median Starting Salary Range \$55,000-\$59,999



*Knowledge rate includes the survey response rate plus additional information gathered from faculty, social media, and other online sources