#### Class of 2020

#### **Primary Plans**

*Our students graduate ready to launch their futures. In 2020, their plans included:* 



Full-time employment: 49%

Graduate or professional school: 43%

Other (e.g., volunteer, entrepreneurship, military): **4%** 

Available for employment: 4%

#### Industries

*Graduates launched their careers in diverse industries:* 

Engineering	37%
Research	11%
Nursing	10%
Financial Services	8%
Consulting	6%
Business/Admin	4%
Education/Teaching	4%
Health/Public Health	4%
Information Tech	4%
Marketing/Sales	4%

### 96% secured plans in the form of employment, advanced education and more

1,143 Graduates | 84% Knowledge Rate\*

#### **Employment Details**

*Graduates landed positions that would help advance their goals:* 

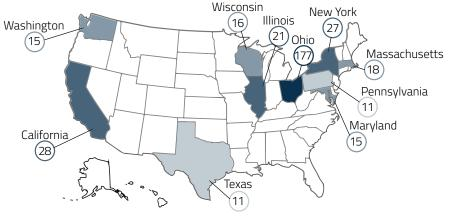
# \$65,999-\$69,999

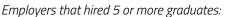
median starting salary range

- 93% of positions required a Bachelor's degree
  81% of positions required a degree and were
  - a degree and were major-related

#### **Employers and Locations**

*Graduates secured positions at top firms in sought-after job markets. Destinations with 10 or more graduates include:* 



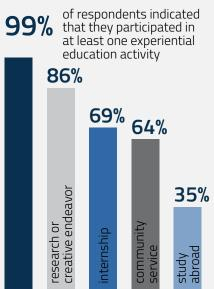


Accenture | Amazon | AmeriCorps | Case Western Reserve University | City Year Cleveland Clinic | Epic | General Motors | KeyBank | Microsoft | National Institutes of Health | Sherwin-Williams | Teach for America | University Hospitals

# \*Knowledge rate includes the survey response rate plus additional information gathered from faculty, social media and other sources.

#### **Experiential Education**

Hands-on learning prepares CWRU graduates for what's next.



#### Graduate Schools

Top schools with 4 or more graduates

Boston University Case Western Reserve University Columbia University Cornell University George Washington University Johns Hopkins University New York University New York University Northwestern University The Ohio State University Pennsylvania State University University of Michigan University of Pittsburgh University of Southern California Washington University in St. Louis Yale University

# Degrees PursuedImage: product of the state of the



Case School of Engineering

#### **Primary Plans**

*Our students graduate ready to launch their futures. In 2020, their plans included:* 



Full-time employment: **56%** 

Graduate or professional school: 38%

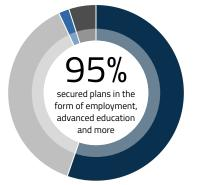
Other (e.g., volunteer, entrepreneurship, military): **2%** 

Available for employment: **5%** 

#### Industries

*Graduates launched their careers in diverse industries:* 

Engineering	73%
Consulting	7%
Research	5%
Information Tech	4%
Construction	3%
Health/Public Health	2%
Manufacturing	2%



472 Graduates | 88% Knowledge Rate\*

#### **Employment Details**

*Graduates landed positions that would help advance their goals:* 

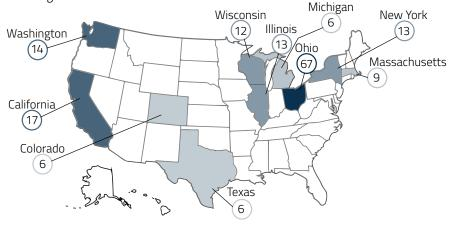
## \$70,000-\$74,999

median starting salary range

- **96%** of positions required a Bachelor's degree
- 87% of positions required a degree and were major-related

#### **Employers and Locations**

*Graduates secured positions at top firms in sought-after job markets. Destinations with 6 or more graduates include:* 



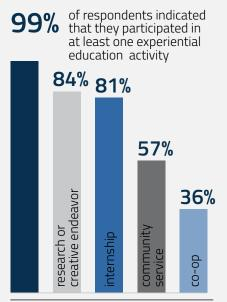
Employers that hired 3 or more graduates:

ABB | Accenture | Amazon | Deloitte | Epic | General Electric | General Motors Microsoft | Precision Castparts Corp. | Procter & Gamble | Rockwell Automation Raytheon | RoviSys | Swagelok

# \*Knowledge rate includes the survey response rate plus additional information gathered from faculty, social media and other sources.

#### **Experiential Education**

Hands-on learning prepares CWRU graduates for what's next.

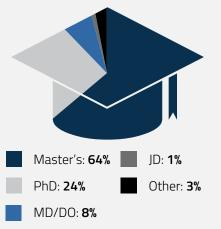


#### **Graduate Schools**

Top schools with 2 or more graduates

Case Western Reserve University Columbia University Cornell University Duke University Johns Hopkins University Massachusetts Institute of Technology The Ohio State University Tufts University University of California - System University of California - System University of Cincinnati University of Illinois - System University of Pennsylvania University of Pennsylvania University of Pittsburgh University of Rochester

#### **Degrees Pursued**





College of Arts and Sciences 513 Graduates | 81% Knowledge Rate\*

#### **Primary Plans**

*Our students graduate ready to launch their futures. In 2020, their plans included:* 



Full-time employment: **37%** 

Graduate or professional school: 54%

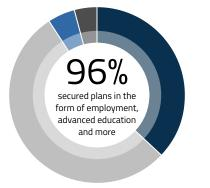
Other (e.g., volunteer, entrepreneurship, military): **5%** 

Available for employment: 4%

#### Industries

*Graduates launched their careers in diverse industries:* 

26%	
12%	
10%	
10%	
6%	
6%	
6%	
5%	
5%	
3%	



#### **Employment Details**

*Graduates landed positions that would help advance their goals:* 

# \$40,000-\$44,999

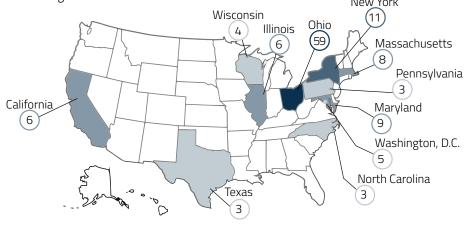
median starting salary range

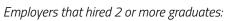
**87%** of positions required a Bachelor's degree

66% of positions required a degree and were major-related

#### **Employers and Locations**

*Graduates secured positions at top firms in sought-after job markets. Destinations with 3 or more graduates include:* New York



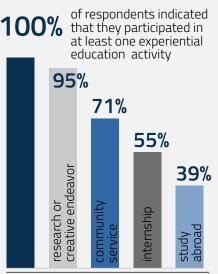


AmeriCorps | Case Western Reserve University | City Year | Cleveland Clinic | Epic | KeyBank | Massachusetts General Hospital | National Institutes of Health PwC | Sherwin-Williams | Teach for America

# \*Knowledge rate includes the survey response rate plus additional information gathered from faculty, social media and other sources.

#### **Experiential Education**

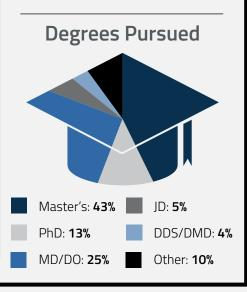
Hands-on learning prepares CWRU graduates for what's next.



#### Graduate Schools

Top schools with 3 or more graduates

**Boston University** Case Western Reserve University **Columbia University Cleveland State University** Johns Hopkins University New York University Northwestern University Pennsylvania State University The Ohio State University University of Chicago University of Pittsburgh University of California - System University of Illinois - System University of Maryland - System University of Michigan Washington University in St. Louis Yale University





#### Frances Payne Bolton School of Nursing

58 Graduates | 90% Knowledge Rate\*

#### **Primary Plans**

Our students graduate ready to launch their futures. In 2020, their plans included:

Full-time employment: 92%

Graduate or professional school: 2%

Other (e.g., volunteer, entrepreneurship, military): 2%

Available for employment: 4%

#### Industries & Employment Details

Graduates launched their careers and landed positions that would advance their goals:

## \$50,000-\$54,999 100% of positions required a Bachelor's degree

median starting salary range

Nursing	
Health/Public Health	2%

100% 98%

of positions required a degree and were major-related

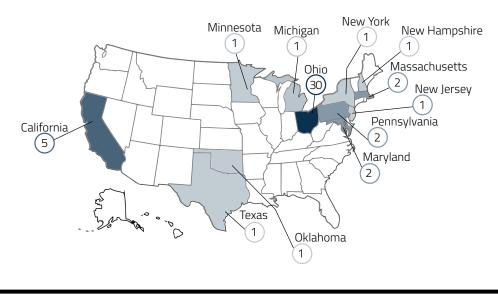
secured plans in the form of employment,

advanced education

and more

#### Locations

Graduates landed positions in sought-after job markets:



\*Knowledge rate includes the survey response rate plus additional information gathered from faculty, social media and other sources.

#### **Experiential Education**

Hands-on learning prepares CWRU graduates for what's next.

100%

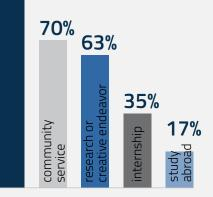
of nursing graduates completed clinical practicum experiences

and graduated with

1300+ clinical hours

100%

of respondents indicated that they participated in at least one experiential education activity



of respondents indicated 66% of respondence induced in that they participated in three or more experiential education activities

#### **Employers**

And graduates are employed at renowned medical centers:

Boston Children's Hospital **Cleveland Clinic** Dartmouth-Hitchcock Medical Center Johns Hopkins Hospital Mayo Clinic MetroHealth System NewYork-Presbyterian Hospital UCLA Health **UMass Memorial Medical Center** University Hospitals Stanford Hospital



#### Weatherhead School of Management

184 Graduates | 84% Knowledge Rate\*

#### **Primary Plans**

*Our students graduate ready to launch their futures. In 2020, their plans included:* 

Full-time employment: 55%

Graduate or professional school: 34%

Other (e.g., volunteer, entrepreneurship, military): **5%** 

Available for employment: **6%** 

#### Industries

*Graduates launched their careers in diverse industries:* 

Accounting/Finance	42%
Marketing/Sales	15%
Business/Admin	11%
Consulting	10%
Engineering	5%
Education/Teaching	3%
Nonprofit	3%
Research	3%

# 94% secured plans in the form of employment, advanced education and more

#### **Employment Details**

*Graduates landed positions that would help advance their goals:* 

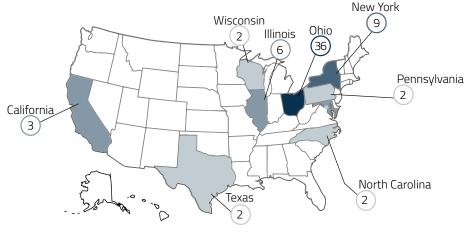
## \$60,000-\$64,999

median starting salary range

- 95% of positions required a Bachelor's degree
- 85% of positions required a degree and were major-related

#### **Employers and Locations**

*Graduates secured positions at top firms in sought-after job markets. Destinations with 2 or more graduates include:* 



Employers that hired 2 or more graduates:

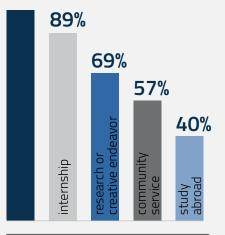
Americorps | Eaton Corporation | INSIGHT2PROFIT | JP Morgan Chase | KeyBank National Strategic Group | PNC Financial Services | Progressive | Sherwin-Williams

# **D20** Experiential Education

Hands-on learning prepares CWRU graduates for what's next.

99%

of respondents indicated that they participated in at least one experiential education activity

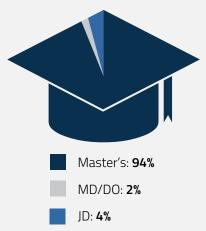


#### Graduate Schools

Our graduates enroll in top programs:

Boston College Case Western Reserve University Columbia University Cornell University George Washington University Johns Hopkins University New York University The Ohio State University Pepperdine University University of Auckland University of Dayton University of Illinois - System University of Southern California Washington University in St. Louis

#### **Degrees Pursued**





\*Knowledge rate includes the survey response rate plus additional information gathered from faculty, social media and other sources.