Summer Experience Survey 2020

Capturing the summer 2020 experiences of sophomores, juniors and seniors

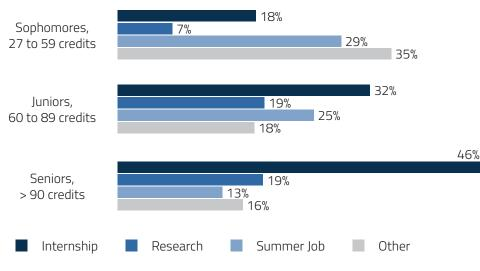
Experiential Education Participation

4,095 recipients | 19% response rate

92% of respondents participated in experiential education during summer 2020

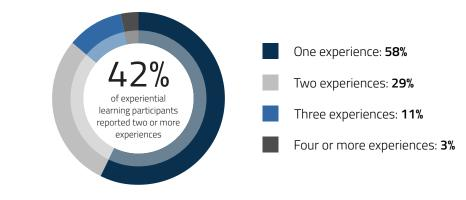
Participation by Class Standing

Class standing is determined by number of credits earned



Number of Experiences

Completed by students that reported at least one experiential learning activity



Summer lob 22% Research 15% Community Service 8% Creative Endeavor 8% Cooperative Education 3% Shadowing 2% Study Abroad <1%

Types of Experiences

Internship

33%



Post-Graduate Planning and Experiential Education Sears Library Building 229 | careers@case.edu | 216.368.4446

Summer Experience Survey 2020

Internships



Top Internship Fields

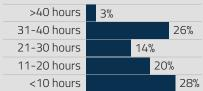
Engineering - Civil/Mech				20%
Engineering - Web/Software			13%	
Research		1	0%	
Data and Analytics	7	%		
Other	5%			
Finance	4%			
Accounting	4%			
Consulting	3%			
Information Technology	3%			
Operations/Production	3%			

Top Internship Employers

Hiring 3 or more students:

Case Western Reserve University Deloitte EY General Electric KeyBank Procter & Gamble Rockwell Automation University Hospitals Microsoft U.S. Government

Research Hours Per Week



Top Research Sites

Case Western Reserve University Cleveland Clinic Louis Stokes Cleveland VA Medical Center Harvard University Stanford University University of Michigan

