Summer Experience Survey 2021

Capturing the summer 2021 experiences of sophomores, juniors and seniors

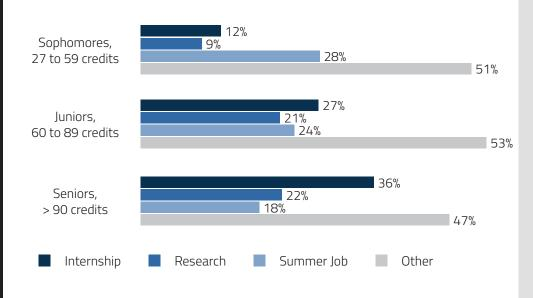
Experiential Education Participation

4,050 recipients | 17% response rate

96% of respondents participated in experiential education during summer 2021

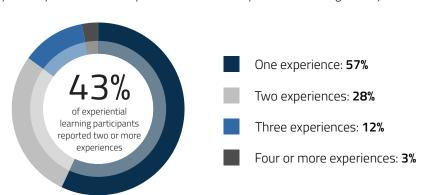
Participation by Class Standing

Class standing is determined by number of credits earned



Number of Experiences

Completed by students that reported at least one experiential learning activity



Types of Experiences



Summer lob

31%





Research 24%

Community Service





Creative Endeavor

Shadowing





Cooperative Education

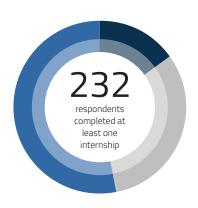
Study Abroad



Summer Experience Survey 2021

Internships

Internship Participation by Class Standing



- Sophomores, 27 to 59 credits: **15%**
- Juniors, 60 to 89 credits: **32%**
- Seniors, > 90 credits: **53**%

Internship Details

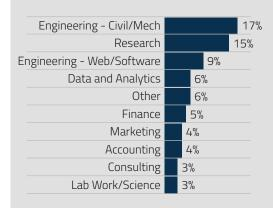
91% of internships were paid experiences

\$16-20 median hourly rate

69% of internships were

31+ hours per week

Top Internship Fields



Top Internship Employers

Hiring 4 or more students:

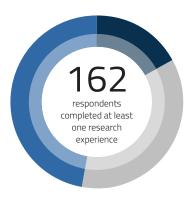
Amazon Bowden Manufacturing Case Western Reserve University Cleveland Clinic Deloitte KeyBank

MIM Software

University Hospitals

Research

Research Participation by Class Standing



- Sophomores, 27 to 59 credits: **17**%
- Juniors, 60 to 89 credits: **36%**
- Seniors, > 90 credits: **47**%

Research Stipend Details

47%

of research experiences were paid

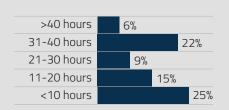
\$3,500 median stipend*

10 week

median duration

*stipends ranged \$300-\$6,000

Research Hours Per Week



Top Research Sites

Case Western Reserve University
Cincinnati Children's Hospital
Cleveland Clinic
Louis Stokes Cleveland VA

Louis Stokes Cleveland VA Medical Center

University Hospitals