20 SUVIVER 23 Experience Survey

Capturing the summer 2023 experiences of rising sophomores, juniors and seniors.

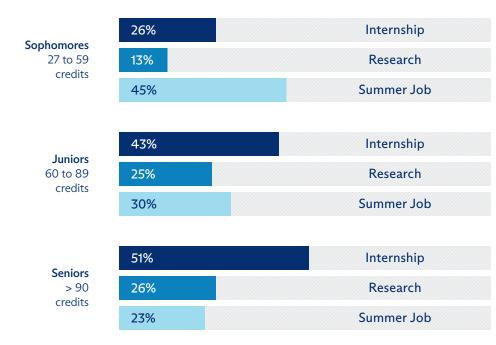
Experiential Education Participation

4,394 recipients / 48% response rate



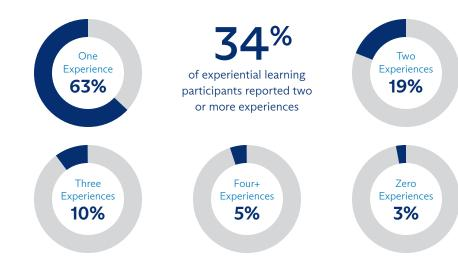
of respondents participated in experiential education during summer 2023

Participation by Class Standing Class standing is determined by number of credits earned.



Number of Experiences

Completed by students that reported at least one experiential learning activity.



Career Center | Sears Library Building 229 | careers@case.edu | 216.368.4446





Summer Job 33%







Coursework 18%



Percentage of students that participate in experiences.



Community Service 1%

Shadowing/ Externship



Creative Endeavor



UNIVERSITY

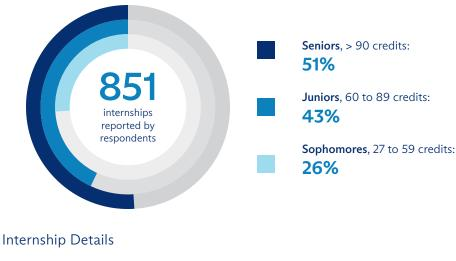


CASE WESTERN RESERVE

2023 | SUMMER Experience Survey

INTERNSHIPS

Internship Participation by Class Standing



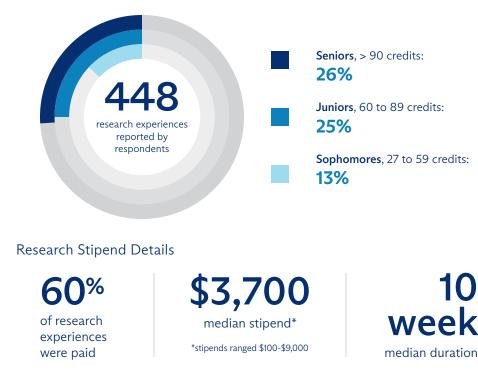
of internships were paid experiences

\$18-20 median hourly rate

75% of internships were hours per week

RESEARCH

Research Participation by Class Standing



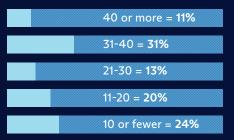
Top Internship Fields



Top Internship Employers Hiring 3 or more students:

Amazon | Bowden Manufacturing **Case Western Reserve University** CLEANR | Cleveland Clinic | Deloitte EY General Motors Google JPMorgan Chase & Co. | KeyBank L3Harris Technologies | NASA Pfizer | PWC | Sherwin-Williams Steris University Hospitals

Research Hours Per Week



Top Research Sites

Advanced Platform Technology Center

Case Western Reserve University

Cleveland Clinic

The Metrohealth System

University Hospitals



CASE WESTERN RESERVE UNIVERSITY

Career Center | Sears Library Building 229 | careers@case.edu | 216.368.4446